



SPC BENCHMARK 2TM EXECUTIVE SUMMARY

HEWLETT PACKARD ENTERPRISE HPE 3PAR STORESERV 20840

SPC-2TM V1.5

Submitted for Review: February 29, 2016

EXECUTIVE SUMMARY Page 2 of 12

EXECUTIVE SUMMARY

Test Sponsor and Contact Information

Test Sponsor and Contact Information			
Test Sponsor Primary Contact	Hewlett Packard Enterprise – http://www.hpe.com Bill McCormack – Bill.McCormack@hpe.com 4209 Technology Drive Fremont, CA 94538 Phone: (510) 344-4206		
Test Sponsor Alternate Contact	Hewlett Packard Enterprise – http://www.hpe.com Chuck Paridon – Chuck.Paridon@hpe.com 8000 Foothills Blvd. M/S 5785 Roseville, CA 95747 Phone: (916) 472-8239		
Auditor	Storage Performance Council – http://www.storageperformance.org Walter E. Baker – AuditService@StoragePerformance.org 643 Bair Island Road, Suite 103 Redwood City, CA 94063 Phone: (650) 556-9384 FAX: (650) 556-9385		

Revision Information and Key Dates

Revision Information and Key Dates			
SPC-2 Specification revision number	V1.5		
SPC-2 Workload Generator revision number	V1.2		
Date Results were first used publicly	February 29, 2016		
Date FDR was submitted to the SPC	February 29, 2016		
Date the TSC will be available for shipment to customers	currently available		
Date the TSC completed audit certification	February 26, 2016		

Submitted for Review: February 29, 2016

EXECUTIVE SUMMARY Page 3 of 12

Tested Storage Product (TSP) Description

HPE 3PAR StoreServ 20840 Converged Flash Storage is a new class of enterprise array delivering high performance, tier 1 data services and affordability for massive consolidation of today's most demanding workloads. Built on core architectural tenets including a meshactive cluster, ASIC-based workload management, and multi-layer storage virtualization, HPE 3PAR StoreServ 20840 Converged Flash Storage provides enterprise storage options for on-demand and hybrid IT. The flash-optimized 3PAR architecture allows the HPE 3PAR StoreServ 20840 to deliver multi-petabyte scalability and industry leading data throughput. The HPE 3PAR StoreServ 20840 features the Gen5 Thin Express ASIC for silicon-based hardware acceleration of thin technologies, including inline deduplication, to reduce acquisition and operational costs. Enhanced Tier-1 storage capabilities for always-on data access and fine-grained Quality of Service (QoS) controls ensure predictable service levels for all workload types, while bi-directional data mobility enables virtually limitless elastic pools of storage to support the most rigorous on-demand infrastructure. The HPE 3PAR StoreServ 20840 also delivers true multi-protocol convergence with support of FC/iSCSI/FCoE/NFS/SMB and Object Access. Features like 3PAR Adaptive Sparing ensure SSD media endurance and the support for spinning disks also enables a low \$/GB, making flash-enabled configurations more affordable for any application.

Submitted for Review: February 29, 2016

EXECUTIVE SUMMARY Page 4 of 12

SPC-2 Reported Data

SPC-2 Reported Data consists of three groups of information:

• The following SPC-2 Primary Metrics, which characterize the overall benchmark result:

- ➤ SPC-2 MBPSTM
- > SPC-2 Price Performance
- > Application Storage Unit (ASU) Capacity
- Supplemental data to the SPC-2 Primary Metrics.
 - > Total Price
 - Data Protection Level
- Reported Data for each SPC Test: Large File Processing (LFP), Large Database Query (LDQ), and Video on Demand Delivery (VOD) Test.

SPC-2 MBPS™ represents the aggregate data rate, in megabytes per second, of all three SPC-2 workloads: Large File Processing (LFP), Large Database Query (LDQ), and Video on Demand (VOD).

SPC-2 Price-Performance™ is the ratio of Total Price to SPC-2 MBPS™.

ASU (Application Storage Unit) Capacity represents the total storage capacity available to be read and written in the course of executing the SPC-2 benchmark.

Total Price includes the cost of the Priced Storage Configuration plus three years of hardware maintenance and software support as detailed on page on page 9.

Data Protection Level of **Protected 2** using *Mirroring*, which configures two or more identical copies of user data..

Protected 2: The single point of failure of any **component** in the configuration will not result in permanent loss of access to or integrity of the SPC-2 Data Repository.

Currency Used is formal name for the currency used in calculating the **Total Price** and **SPC-2 Price-Performance**TM. That currency may be the local currency of the **Target** Country or the currency of a difference country (non-local currency).

The **Target Country** is the country in which the Priced Storage Configuration is available for sale and in which the required hardware maintenance and software support is provided either directly from the Test Sponsor or indirectly via a third-party supplier.

Submitted for Review: February 29, 2016

EXECUTIVE SUMMARY Page 5 of 12

SPC-2 Reported Data (continued)

SPC-2 Reported Data					
HPE 3PAR StoreServ 20840					
	SPC-2	ASU Capacity		Data	
SPC-2 MBPS™	Price-Performance	(GB)	Total Price	Protection Level	
62,844.45	\$19.93			Protected 2 (Mirroring)	
The above SPC-2 MBPS	™ value represents the ac	•		, 0,	
	FP), Large Database Que				
Currency Used:		"Target Country	y":		
U.S. dollars		USA			
	SPC-2 Large File Pro	cessing (LFP) F	Reported Data		
	Data Rate	Number of	Data Rate		
	(MB/second)	Streams	per Stream	Price-Performance	
LFP Composite	38,490.17			\$32.55	
Write Only:	33,133.11			,,,,,,,,,,,,,,,,,,,,,,,,,,,,,,,,,,,,,,,	
1024 KiB Transfer	11,706.48	124	94.41		
256 KiB Transfer	12.011.74	124	96.87		
Read-Write:	,•		00.0.		
1024 KiB Transfer	19,953.88	248	80.46		
256 KiB Transfer	20,182.66	248	81.38		
Read Only:			5 6 .		
1024 KiB Transfer	83,550.65	2,300	36.33		
256 KiB Transfer	83,535.59		36.32		
	Rate value for LFP Compo			rmance of all three I FP	
	Read-Write, and Read O	•	aggregate perior		
,	SPC-2 Large Databas		Reported Data		
	Data Rate	Number of	Data Rate		
	(MB/second)	Streams	per Stream	Price-Performance	
LDQ Composite	75,332.47			\$16.63	
1024 KiB Transfer Size					
4 I/Os Outstanding	74,779.73	1,953	38.29		
1 I/O Outstanding	74,918.92	1,953	38.36		
64 KiB Transfer Size		·			
4 I/Os Outstanding	76,658.87	2,697	28.42		
1 I/O Outstanding	74,972.38	2,697	27.80		
The above SPC-2 Data F	Rate value for LDQ Compo	osite represents th	e aggregate perfo	ormance of the two LDQ	
Test Phases: (1024 KiB and 64 KiB Transfer Sizes).					
SPC-2 Video On Demand (VOD) Reported Data					
	Data Rate Number of Data Rate				
	(MB/second)	Streams	per Stream	Price-Performance	
	74,710.71	95,000	0.79	\$16.77	

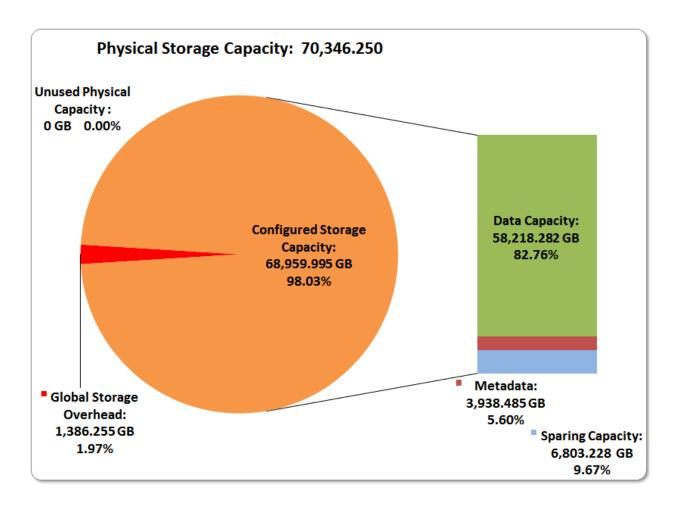
Submitted for Review: FEBRUARY 29, 2016

EXECUTIVE SUMMARY Page 6 of 12

Storage Capacities and Relationships


The following four charts and table document the various storage capacities, used in this benchmark, and their relationships, as well as the storage utilization values required to be reported.


The capacity values in each of the following four charts are listed as integer values, for readability, rather than the decimal values listed elsewhere in this document.



Submitted for Review: February 29, 2016


EXECUTIVE SUMMARY Page 7 of 12





Submitted for Review: FEBRUARY 29, 2016

EXECUTIVE SUMMARY Page 8 of 12



SPC-2 Storage Capacity Utilization			
Application Utilization	41.03%		
Protected Application Utilization	82.06%		
Unused Storage Ratio	0.70%		

Application Utilization: Total ASU Capacity (28,862.180 GB) divided by Physical Storage Capacity (70,346.250 GB).

Protected Application Utilization: Total ASU Capacity (28,862.180 GB) plus total Data Protection Capacity (28,862.180 GB) minus unused Data Protection Capacity 0.000 GB) divided by Physical Storage Capacity (70,346.250 GB).

Unused Storage Ratio: Total Unused Capacity (GB) divided by Physical Storage Capacity (70,346.250 GB) and may not exceed 45%.

Detailed information for the various storage capacities and utilizations is available on pages 27-28 in the Full Disclosure Report.

Submitted for Review: February 29, 2016

EXECUTIVE SUMMARY Page 9 of 12

Priced Storage Configuration Pricing

	Model #	Description	List Price	Extended List Price
1	C8S83A	HP 3PAR StoreServ 20000 8N Config Base	84,000.00	84,000.00
2	TK808A	HP Rack Front Door Cover Kit	2.00	4.00
2	M0T19A	HP 3PAR Rack Accessories Kit	285.00	570.00
8	N9Y49A	HP 3PAR 20840 192GB CC/256GB DC Node	65,000.00	520,000.00
32	C8S92A	HP 3PAR 20000 4p 16Gbps FC HBA	8,700.00	278,400.00
24	C8S93A	HP 3PAR 20000 4p 12Gbps SAS HBA	3,600.00	86,400.00
24	E7Y20A	HP 3PAR 20000 24d 2U SFF Drive Enclosure	3,200.00	76,800.00
144	K2Q50A	HP 3PAR 20000 480GB SFF SSD	8,930.00	1,285,920.00
1	K2R29A	HP 3PAR StoreServ RPS Service Processor	6,620.00	6,620.00
12	716197-B21	HP Ext 2.0m MiniSAS HD to MiniSAS HD Cbl	129.00	1,548.00
36	E7V95A	HP 10m Mini SAS HD Active Optical Cable	2,800.00	100,800.00
Hardware	Subtotal			2,441,062.00
1	L7E06A	HP 3PAR 20840 OS Suite Base LTU	32,427.00	32,427.00
144	L7E07A	HP 3PAR 20840 OS Suite Drive LTU	1,353.00	
1	BD362AAE	HP 3PAR StoreServ Mgmt/Core SW E-Media	20.00	20.00
1	BD363AAE	HP 3PAR OS Suite E-Media	20.00	20.00
1	BD373AAE	HP 3PAR Reporting Suite E-Media	20.00	20.00
Software	Subtotal			227,319.00
2	BW904A 001	HP Factory Express Base Racking Service	300.00	600.00
2	HA113A1 5BY	Rack and Rack Options Installation	550.00	1,100.00
	H1K92A3 YNE	HP 3PAR 20000 24d 2U SFF Enclosure Supp	77.00	
1	H1K92A3 YNH	HP 3PAR StoreServ 20000 8N Base Supp	1,839.00	
8	H1K92A3 XEF	HP 3PAR 20840 192GBCC/256GB DC Node Supp	562.00	
32	H1K92A3 YNN	HP 3PAR 20000 4p 16Gbps FC HBA Supp	81.00	
24	H1K92A3 YNQ	HP 3PAR 20000 4p 12Gbps SAS HBA Supp	81.00	1,944.00
1	H1K92A3 YNW	HP 3PAR StoreServ RPS Service Proc Supp	132.00	132.00
144	H1K92A3 YPB	HP 3PAR 20000 480GB SSD Supp	99.00	14,256.00
1	H1K92A3 XEH	HP 3PAR 20840 OS Suite Base Supp	111,873.00	111,873.00
144	H1K92A3 XEJ	HP 3PAR 20840 OS Suite Drive Supp	560.00	80,640.00
1	HA124A1	HP Technical Installation Startup SVC	0.00	0.00
1	HA124A1 5WZ	HP Startup 3PAR 20K 8N Base Fact Int SVC	7,438.00	7,438.00
1	HA124A1 5X1	HP Startup 3PAR 20K Exp Rck Fact Int SVC	1,094.00	1,094.00
Services/	Support Subtotal			229,852.00
2	BW904A	HP 642 1075mm Shock Intelligent Rack	1,899.00	3,798.00
2	BW932A	HP 600mm Rack Stabilizer Kit	229.00	458.00
2	BW906A	HP 42U 1075mm Side Panel Kit	399.00	798.00
4	252663-D74	HP 24A HV Core Only Corded PDU	259.00	1,036.00
4	H5M58A	HP 4.9kVA 208V 20out NA/JP bPDU	279.00	1,116.00
Addition	al Storage Hardware St	ubtotal		7,206.00

Submitted for Review: FEBRUARY 29, 2016

EXECUTIVE SUMMARY Page 10 of 12

Priced Storage Configuration Pricing (continued)

SAN Hardware/Support Subtotal			295,584.00	
96	QK735A	HP Premier Flex LC/LC OM4 2f 15m Cbl	162.00	15,552.00
96	QK724A	HP B-series 16Gb SFP+SW XCVR	405.00	38,880.00
8	H1K92AE#9LS	B-Series 8/24c Switch Power Pack c-Class	3,753.00	30,024.00
8	C8S47A	Brocade 16Gb/28c PP+ Embedded SAN Switch	17,599.00	140,792.00
64	710608-B21	HP QMH2672 16Gb FC HBA	1,099.00	70,336.00

Product Category	List Price	Discount	Discounted Price
Hardware Subtotal	\$2,441,062.00	62.0%	\$927,603.56
Software Subtotal	\$227,319.00	62.0%	\$86,381.22
Services/Support Subtotal	\$229,852.00	62.0%	\$87,343.76
Additional Storage Hardware Subtotal	\$7,206.00	50.0%	\$3,603.00
SAN Hardware/Support Subtotal	\$295,584.00	50.0%	\$147,792.00
Grand Total	\$3,201,023.00		\$1,252,723.54

The following pricing includes the following:

- Acknowledgement of new and existing hardware and/or software problems within four hours.
- Onsite presence of a qualified maintenance engineer or provision of a customer replaceable part within four hours of the above acknowledgement for any hardware failure that results in an inoperative Priced Storage Configuration component.

Differences between the Tested Storage Configuration (TSC) and Priced Storage Configuration

The HPE 3PAR StoreServ 20840 uses the same controllers as the HPE 3PAR StoreServ 20850.

The HPE 3PAR StoreServ 20840 Priced Storage Configuration differs from the HPE 3PAR StoreServ 20850 Tested Storage Configuration as follows:

- The factory programmed BIOS model identifier is set to the value representing the HPE 3PAR StoreServ 20840 model.
- The HPE 3PAR StoreServ 20840 optionally supports HDD storage devices and the HPE 3PAR StoreServ 20850 does not.

Submitted for Review: February 29, 2016

EXECUTIVE SUMMARY Page 11 of 12

Priced Storage Configuration Diagram

64 – HPE 16Gb FC dual-port HBAs for HPE Blade System c-Class

128 – 16Gb FC connections
(internal mezzanine connections)

8 – Brocade 16Gb SAN Switches for HPE Blade System c-Class

96 - 16Gb FC connections



- 8 Controller Nodes, each with:
 - 192 GB of control memory (1,536 GB total) 256 GB of data memory (2,048 GB total)
 - 4 4-port FC adapters (128 ports total)
 - 3 4-port SAS adapters (96 ports total)
 - 1 HPE StoreServ Service Processor
- 24 Drive Enclosures
- 144 480GB SSDs
 - 2 1075mm Shock Intelligent Racks
 - 8 24A HV Core Only Corded PDUs

HPE 3PAR StoreServ 20840

EXECUTIVE SUMMARY Page 12 of 12

Priced Storage Configuration Components

Priced Storage Configuration

64 - HPE 16Gb FC dual-port HBAs for HPE Blade System c-Class

8 – Brocade 16Gb SAN Switches for HPE Blade System c-Class

HPE 3PAR StoreServ 20840

8 - Controller Nodes, each with

192 GB of control memory (1,536 GB total)

256 GB of data memory (2,048 GB total)

4 – 4-port FC adapters

(16 ports per node, 128 ports total and 96 ports used)

3 – 4-port SAS adapters

(12 ports per node, 96 ports total and 48 ports used)

1 – HPE StoreServ Service Processor

96 - 16GB SFPs

24 - Drive Enclosures

144 – 480GB SSDs (6 SSDs per enclosure)

2 - 1075mm Shock Intelligent Racks

8 – 24A HV Core Only Corded PDUs

Submitted for Review: February 29, 2016